Classification: Confidential

Heathrow

HEATHROW (SP) LIMITED

RESULTS FOR THE YEAR ENDED 31 DECEMBER 2023



DOCUMENT DISCLAIMER

- The information and opinions contained in this presentation are provided as at the date of this document.
- This presentation contains certain statements regarding the financial condition, results of operations, business and future prospects of Heathrow. All statements, other than statements of historical fact are, or may
 be deemed to be, "forward-looking statements". These forward-looking statements are statements of future expectations and include, among other things, projections, forecasts, estimates of income, yield and
 return, pricing, industry growth, other trend projections and future performance targets. These forward-looking statements are based upon management's current assumptions (not all of which are stated),
 expectations and beliefs and, by their nature are subject to a number of known and unknown risks and uncertainties which may cause the actual results, prospects, events and developments of Heathrow to differ
 materially from those assumed, expressed or implied by these forward-looking statements. Future events are difficult to predict and are beyond Heathrow's control, accordingly, these forward-looking statements
 are not guarantees of future performance. Accordingly, there can be no assurance that estimated returns or projections will be realised, that forward-looking statements will materialise or that actual returns or
 results will not be materially lower than those presented.
- All forward-looking statements are based on information available as the date of this document, accordingly, except as required by any applicable law or regulation, Heathrow and its advisers expressly disclaim any obligation or undertaking to update or revise any forward-looking statements contained in this presentation to reflect any changes in events, conditions or circumstances on which any such statement is based and any changes in Heathrow's assumptions, expectations and beliefs.
- This presentation contains certain information which has been prepared in reliance on publicly available information (the "Public Information"). Numerous assumptions may have been used in preparing the Public Information, which may or may not be reflected herein. Actual events may differ from those assumed and changes to any assumptions may have a material impact on the position or results shown by the Public Information. As such, no assurance can be given as to the Public Information's accuracy, appropriateness or completeness in any particular context, or as to whether the Public Information and/or the assumptions upon which it is based reflect present market conditions or future market performance. The Public Information is should not be construed as either projections or predictions nor should any information herein be relied upon as legal, tax, financial or accounting advice. Heathrow does not make any representation or warranty as to the accuracy or completeness of the Public Information.
- All information in this presentation is the property of Heathrow and may not be reproduced or recorded without the prior written permission of Heathrow. Nothing in this presentation constitutes or shall be deemed to constitute an offer or solicitation to buy or sell or to otherwise deal in any securities, or any interest in any securities, and nothing herein should be construed as a recommendation or advice to invest in any securities.
- This document has been provided to you in electronic form. You are reminded that documents transmitted via this medium may be altered or changed during the process of electronic transmission and consequently neither Heathrow nor any person who controls it (nor any director, officer, employee not agent of it or affiliate or adviser of such person) accepts any liability or responsibility whatsoever in respect of the difference between the document provided to you in electronic format and the hard copy version available to you upon request from Heathrow.
- Any reference to "Heathrow" means Heathrow (SP) Limited (a company registered in England and Wales, with company number 6458621) and will include its parent company, subsidiaries and subsidiary undertakings from time to time, and their respective directors, representatives or employees and/or any persons connected with them.
- This presentation must be read in conjunction with the Heathrow's annual report and accounts for the year ended 31 December 2023.

CONTENTS



2023 FY Performance		
Business Update	07	
Financial Review	13	
Strategic Update	21	
Appendices	24	



2023 FY PERFORMANCE



BUSINESS UPDATE

FINANCIAL REVIEW

STRATEGIC UPDATE

OPERATIONAL AND FINANCIAL PERFORMANCE

PASSENGERS	ADJUSTED OPERATING COSTS	GROUP LIQUIDITY	OF
79.2m	£1,459m	£3.8bn	1
+29% vs. 2022 FY	+19% vs. 2022 FY	 -14% vs. 2022 FY	-
REVENUE	ADJUSTED EBITDA	RAB	
revenue £3,687m		_{гав} £19.8bn	ł
	EBITDA		•

DPERATIONAL AND FINANCIAL HIGHLIGHTS

Third-highest year of traffic in Heathrow's history

STRATEGIC UPDATE

- Busiest December ever recorded
- Busiest airport in Europe and top five in the world
- Improved passenger service
- Strong EBITDA performance
- Back to profit after four years
- Very strong liquidity and balance sheet
- H7 investments on the way
- SAF incentives increased to 2.5% in 2024

OBSERVATIONS FROM A NEW CEO

- A talented and committed team of colleagues making every journey better
- Driving a more efficient and nimbler organisation for the benefit of our customers
- Make even stronger the good relationships across Team Heathrow
- Driving towards decarbonisation goals
- Creating a fair risk and return to our investors

7

STRATEGIC UPDATE

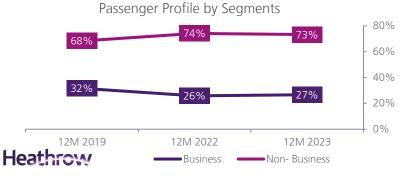
BUSINESS UPDATE



79.2 MILLION PASSENGERS IS THE THIRD-HIGHEST YEAR IN HEATHROW'S HISTORY

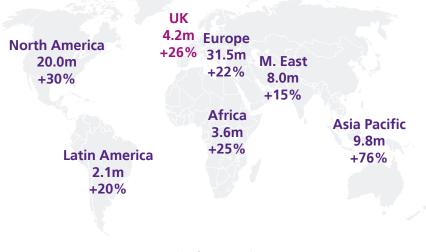
Heathrow	2022 FY	2023 FY	Vs. 2022 %
Passengers (m)	61.6	79.2	+29%
Passengers ATM	367,160	450,194	+23%
Cargo ATM	9,689	3,896	-60%
Load factors (%)	77.0	79.6	+3%
Seats per ATM	218.0	221.0	+1%
Cargo tonnage (*) ('000)	1,400	1,431	+2%

(*) Includes mail



2023 passenger numbers by market (versus 2022)

STRATEGIC UPDATE



Total of 79.2 million passengers (+29% versus 2022)

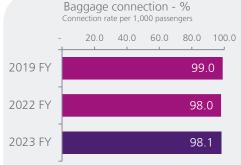
EUROPE'S BUSIEST AIRPORT AND TOP FIVE IN THE WORLD

Heathrow 79.2m passengers +17.6m vs. 2022 FY +28.6% vs.2022 FY Cargo 1.4m tonnes +2.0% vs 2022 FY	Charles de Gaulle 67.4m passengers +9.9m vs. 2022 FY +17.3% vs 2022 FY	Schiphol 61.9m passengers +9.4m vs. 2022 FY +17.9% vs 2022 FY Cargo 1.4m tonnes +.4.4% vs 2022 FY
	Madrid 60.2m passengers +9.6m vs. 2022 FY +18.9% vs 2022 FY Cargo 0.6m tonnes +13.6% vs 2022 FY	Frankfurt 59.4m passengers +10.5m vs. 2022 FY +21.3% vs 2022 FY Cargo 1.9m tonnes -3.9% vs 2022 FY

DELIVERING EXCELLENT SERVICE IS OUR MAIN FOCUS







STRATEGIC UPDATE





GOOD PROGRESS WITH H7 CAPITAL PROGRAMMES



- 45 projects completed in 2023; 160 live projects and 90 new scopes
- Investment to increase by 25% in 2024



- Terminal designs completed and first lanes delivered
- Continual delivery of new lanes in 2024



STRATEGIC UPDATE

- Supplier delivery partner chosen
- Baggage asset and IT replacement commenced



- Continuous rollout of EV chargers
- Plans for aircraft stands to be served with new carbon efficient pre-conditioned air units underway



- £92m invested in 2023 across commercial proposition in retail, digital and surface access
- Focus on technology, terminal and external developments and delivery in 2024



- Programme mobilisation commenced
- Multiple opportunities to improve passenger satisfaction and automation identified

HEATHROW 2.0: SIGNIFICANT ADVANCE TOWARDS A SUSTAINABLE FUTURE IN GLOBAL AVIATION




Net zero aviation

- First airport to achieve SBTi validation for its 2030 carbon reduction goals
- First sustainability-linked bond covering scope 1 to 3
- Transitioned an additional 1.5% of the airport's fuel to SAF, with plans for continued growth to 2.5% in 2024

Great place to live and work

- Launch of the Giving Back Programme committed to benefiting a million local people by 2030
- Over 1,000 colleagues volunteered over 3,800 hours supporting community initiatives
- Successful Heathrow Business Summit connecting local SMEs with key suppliers
- Continued delivery of the Equality, Diversity, and Inclusion (ED&I) strategy with a 6% YoY increase in colleagues feeling Heathrow is inclusive

FINANCIAL REVIEW



13

FINANCIAL REVIEW

(£ million)	FY 2022	FY 2023	Versus 2022 %
Revenue	2,913	3,687	26.6
Adjusted operating costs	(1,229)	(1,459)	18.7
Adjusted EBITDA	1,684	2,228	32.3
Adjusted (loss)/profit before tax	(684)	38	105.6
Cash generated from operations	1,719	2,092	21.7
Capital expenditure	442	604	36.7
		Dat	
(£ million)	Dec 2022	Dec 2023	Versus Dec 22 %
Consolidated nominal net debt			
Heathrow (SP)	14,579	14,795	1.5
Heathrow Finance	15,786	16,806	6.5
Regulatory Asset Base	19,182	19,804	3.2

FINANCIAL REVIEW

BUSINESS UPDATE

REVENUE RECOVERY DRIVEN BY PASSENGER GROWTH

Aeronautical revenue performance

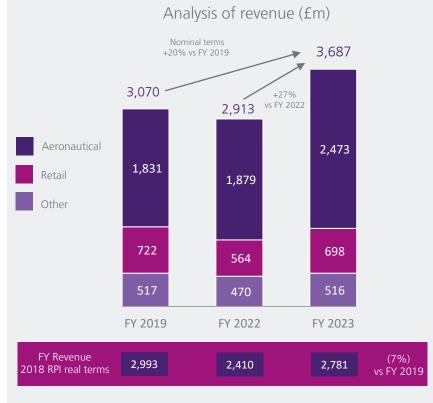
- Increased passenger numbers
- 2023 aero charges

Retail

Commercial performance impacted by the removal of VAT-free shopping

Other revenue

 Heathrow Express revenue improvement in line with higher passenger numbers



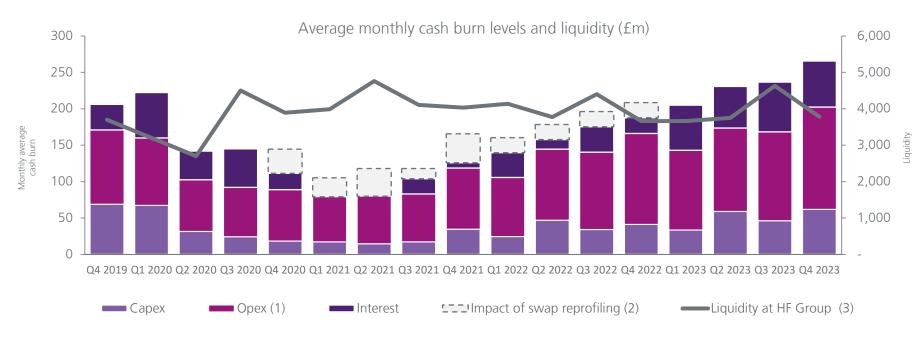
OPERATING COSTS REFLECT HIGHER INFLATION

- Employment and operational costs increased in line with inflation and higher capacity
- Maintenance costs increased due to cleaning and conservation
- Utilities and other costs have been impacted by higher consumption due to terminals being fully operational and higher energy prices
- Business rates remained flat

Analysis of adjusted operating costs (fm)



CASH BURN IS NORMALISING AS INVESTMENT RECOVERS





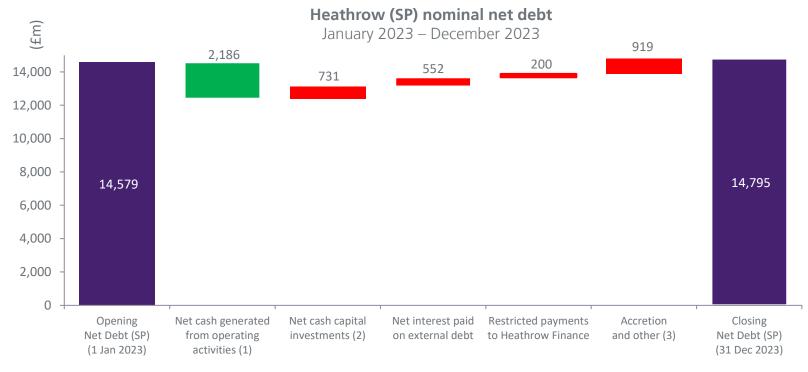
(2) Our swap portfolio reprofiling resulted in c.£100m of interest prepayment in Q4 2020 with interest savings arising from Q1 2021 to Q4 2022.

(3) Liquidity position including cash and undrawn facilities

BUSINESS UPDATE

STRATEGIC UPDATE

NET DEBT REMAINS STABLE



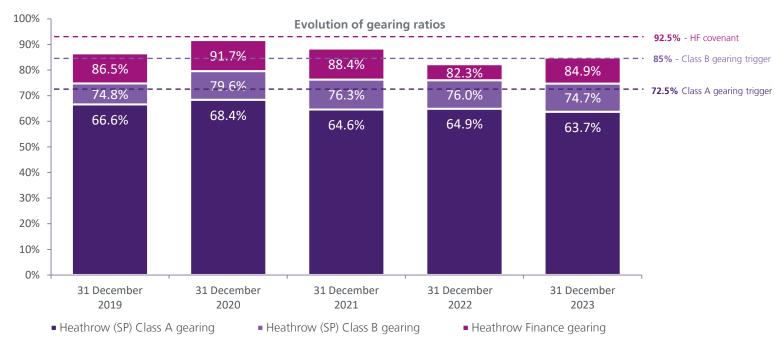
Adjusted for £95m restricted payment to Heathrow Finance (accounted for in working capital movements)

(2) Includes £127m capital advance on purchase of building Includes £858m accretion charge on index-linked bonds and swaps

Heathrow

(3)

GROUP GEARING RATIOS ARE BELOW PRE-PANDEMIC LEVELS



OUTLOOK

- Traffic outlook for 2024 of 81.4 million passengers as per the December Investor Report
- EBITDA forecast for 2024 of c. £1.9 billion as per December Investor Report
- No dividends currently forecast for 2024
- 2024 funding plan of c. £1 billion



BUSINESS UPDATE

STRATEGIC UPDATE

STRATEGIC UPDATE



21

MAKING EVERY JOURNEY BETTER

- Heathrow had a successful year in 2023 and laid a strong foundation for the future
- Investments in people, ensuring skilled and motivated colleagues to drive future growth
- Becoming a more efficient and productive airport to deliver great outcomes for stakeholders

2023 FY

PERFORMANCE

BUSINESS

LIPDATE

FINANCIAL

REVIEW

STRATEGIC

UPDATE

APPENDICES

CONTENT

- Develop a refreshed strategy, which will be launched later this year
- We remain committed to a long-term sustainable expansion

Q&A



APPENDICES CONTENT

24

```
FINANCIAL REVIEW
```

STRATEGIC UPDATE

HEATHROW EXPANSION

We remain committed to a long-term sustainable expansion

- Currently reviewing our plans for delivering expansion
- ANPS is in full effect post legal challenge
- Expanding capacity to meet growing demand
- Decarbonising aviation a central part of the Government's green growth agenda



2023 FY PERFORMANCE

enior net debt

12.607

BUSINESS UPDATE

FINANCIAL REVIEW

STRATEGIC UPDATE

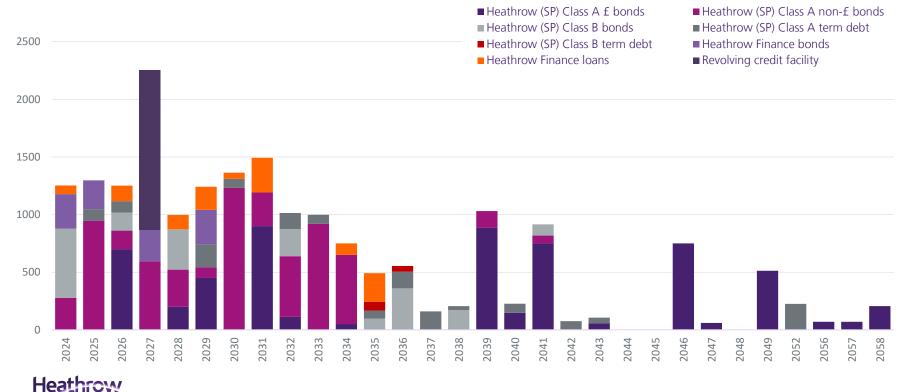
HEATHROW NOMINAL NET DEBT, 31 DECEMBER 2023

Heathrow (SP) Limited	Amount	Available	Maturity	Heathrow (SP) Limited	Amount	Available	Maturity
Senior debt	(£m)	(£m)		Junior debt	(£m)	(£m)	
CHF400m 0.5%	277	277	2024	£600m 7.125%	600	600	2024
C\$500m 3.25%	266	266	2025	£155m 4.221%	155	155	2026
€750m 1.50%	681	681	2025	£350m 2.625%	350	350	2028
CHF210m 0.45%	161	161	2025	£182m 0.101%	235	235	2032
£700m 6.75%	700	700	2026	£75m RPI + 0.347%	97	97	2035
NOK1,000m 2.65%	84	84	2020	£75m RPI + 0.337%	97	97	2036
C\$650m 2.7%	374	374	2027	£180m RPI +1.061%	262	262	2036
C\$400m 3.4%	226	226	2028	£51m RPI + 0.419%	66	66	2038
£200m 7.075%	200	200	2028	£105m 3.460%	105	105	2038
A\$175m 4.150%	96	96	2028	£75m RPI + 0.362%	97	97	2041
CHF165m 1.800%	136	136	2029	Total junior bonds	2,063	2,063	
£450m 2.75%	450	450	2029	Term debt	125	125	Various
NOK1,000m 2.50%	91	91	2029	Junior revolving credit facilities	0	367	2026
€750m 1.5%	566	566	2030	Total junior debt	2,188	2.555	2020
C\$400m 3.872%	238	238	2030	· · · · · · · · · · · · · · · · · · ·		2,555	
€500m 1.125%	427	427	2030	Heathrow (SP) Limited group net debt	14,795		
C\$500m 3.661%	291	291	2031				
£900m 6.45%	900	900	2031	the sub-sector Phase sector sta			
€50m Zero Coupon	42	42	2032	Heathrow Finance plc	Amount	Available	Maturity
£75m RPI +1.366%	113	113	2032		(£m)	(£m)	
€50m Zero Coupon	42	42	2032				
€500m 1.875%	443	443	2032	£300m 4.75%	300	300	2024
C\$300m 3.7%	363	363	2032	£250m 5.75%	250	250	2025
4.500% €650m SLB due 2033	557	557	2033	£275m 3.875%	275	275	2027
€650 1.875%	559	559	2034	£300m 4.125%	300	300	2029
£50m 4.171%	50	50	2034	Total bonds	1,125	1,125	
€50m Zero Coupon	40	40	2034	£75m	75	75	2024
£50m RPI +1.382%	75	75	2039	£135m	135	135	2026
€86 Zero Coupon	75	75	2039	£125m	125	125	2028
£460m RPI +3.334%	809	809	2039	£200m	200	200	2029
¥10,000m 0.8%	71	71	2039	£53m	53	53	2030
£100m RPI +1.238%	147	147	2040	£302m	302	302	2031
£750m 5.875%	750	750	2041	£100m	100	100	2034
A\$125m 3.500%	68	68	2041	£250m	250	250	2035
£55m 2.926%	55	55	2043	Total loans	1,239	1,239	
£750m 4.625%	750	750	2046		2,364	2,364	
£60m 4.702%	60	60	2047	Total Heathrow Finance plc debt		2,364	
£75m RPI +1.372%	113	113	2049	Heathrow Finance plc cash	(353)		
£400m 2.75%	400	400	2049	Heathrow Finance plc net debt	2,011		
£70m 6.070%	70	70	2056				
£70m 6.070%	70	70	2057				
£160m RPI +0.147%	206	206	2058	Heathrow Finance plc group	Amount	Available	3
Total senior bonds	12,092	12,092			(£m)	(£m)	
Term debt	1,540	1,540	Various	Heathrow (SP) Limited senior debt	14,503	15,522	
Index-linked derivative accretion	807	807	Various				
Revolving / WC facilities	0	1019	2026	Heathrow (SP) Limited junior debt	2,188	2,555	
Operating lease liability	64	64	Various	Heathrow Finance plc debt	2,364	2,364	
Total other senior debt	2,411	3,430		Heathrow Finance plc group debt	19,055	20,441	
Total senior debt	14,503	15,522		Heathrow Finance plc group cash	(2,249)		
Heathrow (SP) Limited cash	(1,896)			Heathrow Finance plc group resh	16 806		

Heathrow Finance plc group net debt

16,806

DEBT MATURITY PROFILE AT 31 DECEMBER 2023



27

BUSINESS UPDATE

STRATEGIC UPDATE

NOTES, SOURCES AND DEFINED TERMS

Page 5

Adjusted EBITDA: is profit before interest, taxation, depreciation, amortization and fair value adjustments on investment properties and exceptional items.

Page 9

Passenger and cargo numbers as of 31 December 2023 were sourced from companies' websites.

Page 10

Airport Service Quality 'ASQ' – quarterly Airport Service Quality surveys directed by Airports Council International (ACI). Survey scores range from 1 up to 5.

Arrivals / Departure punctuality – the percentage of flights departing within 15 minutes of schedule. Baggage connection – number of bags connected per 1,000 passengers.

Security queuing - % of security waiting time measured under 5 and 10 minutes time period measured.

Page 11

Operating costs exclude depreciation, amortization and fair value adjustments on investment properties and exceptional items.

Adjusted EBITDA: is profit before interest, taxation, depreciation, amortization and fair value adjustments on investment properties and exceptional items.

Capital expenditure includes capital creditors.

Consolidated net debt at Heathrow (SP) Limited and Heathrow Finance plc is calculated on a nominal basis excluding intra-group loans and including index-linked accretion. RAB: Regulatory Asset Base.

Page 16

Operating costs exclude depreciation, amortisation and fair value adjustments on investment properties and exceptional items.

Page 18

Opening and closing nominal net debt includes index-linked accretion. Cash capital expenditure for the period. Other comprises index-linked accretion, external tax payments and fees paid in relation to financing transactions.

Page 19

Gearing ratio: external nominal net debt (including index-linked accretion and additional lease liabilities) to RAB (regulatory asset base).

Page 26-27

Net debt is calculated on a nominal basis excluding intra-group loans and including indexlinked accretion and includes non-sterling debt at exchange rate of hedges entered into at inception of relevant financing.

Maturity is defined as the Scheduled Redemption Date for Class A bonds.



Visit us: www.heathrow.com/company/investor-centre